Public Works at a Glance







Net operating budget for Public works for 2023



Watermains



TransHelp trips provide to Peel residents (pre-pandemic)



Sidewalks, trails & cross rides

\$6.7M

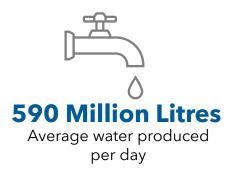
Contributed \$6.7M for 3 projects that secured 165 hectares of conservation land




Tonnes of waste managed annually



Housing units in development approvals process by 2023










Wastewater accounts





Human Services at a Glance



In 2021, Peel remained the second largest Region in the GTA (Census 2021 population + undercount)



Compared with 2021, Peel's labour force declined by 12.1% in Q3 2022 (117,900 persons)



Peel has the highest percentage of racialized individuals in the GTA at 69% (2021)



58.1%

Over half of Peel's population aged 15+ have a post-secondary certificate, diploma or degree (2021)



Based on current income, housing prices are unaffordable for 80% of households in Peel (2022)



78% of families who receive child care subsidy will not be able to afford child care without subsidy, despite the \$10/day program



60% increase in the number of people using food banks compared with pre-pandemic levels (2022)





6.9% ada's inflation rate has

Canada's inflation rate has been at a 31-year high, slightly decelerating (Sept 2022)



7.8% of residents live in low-income, based on after tax low-income measure (2021); a figure likely impacted by temporary pandemic supports

Income below the Market Basket Measure - federal measure of Canada's official poverty line (2020)

9%

<u>∽</u> 20.9% ↔ 3.6%

Highest earning 10% held 20.9% of the total income in Peel, while the lowest earning 10% held just 3.6% of Peel's total income (2020)

Health Services at a Glance



Paramedic stations: 4 reporting stations and 21 satellite stations



Confirmed and probable COVID-19 cases led and managed by Public Health



Beds at Seniors Health and Wellness Village to provide broader supports and services to Peel's aging population

3



Residents of Peel were cared for by Community Paramedics to avoid hospitalization or care while waiting for a long term care bed



COVID-19 vaccines delivered in Peel



Long term care residents with complex medical needs served across Peels five long term care home's 1,007

Total fleet inventory and fleet and ambulance equipment



Supervised consumption site anticipated to open by end of 2023 in Peel



87%

People living in Peel long term care homes that have a cognitive impairment, including dementia



140,000+ Calls Paramedic Services respond to in a typical year



Best cardiac arrest save rate within North America



Roadside catch basins treated every year to prevent diseases transmitted by mosquitos



Clients reported that Adult Day Services contributed to their ability to live at home



449+

Complex partnerships with pharmacy contracts, primary care providers and numerous community organizations



Organization in Ontario to implement the emotionbased Butterfly model of care

Corporate Services at a Glance



436 Million kWh

Electricity procurement managed annually



5,780 tCO2e Corporate GHGs reduced since 2019




Roads inventoried for Trees and shrubs

\$6.7M

Contributed \$6.7M for 3 projects that secured 165 hectares of conservation land



69% of Peel residents are part of a racialized group





\$3.1 Billion Total Operating budget



assets



```
$1.9 Billion
Total Capital Budget
```

84% satisfaction

Average Customer Service

satisfaction across all channels



800 km+ Fibre network co-owned by Peel, Brampton, Mississauga and Caledon



for OOH media in 2023

Г		1_
L		П
L		
L		
L	$=\Box$	
l		U

\$745,000 Top Earned media value so far in 2023



4

Legislative Services at a Glance



12.7 Million

Square feet of building assets managed



\$760 Million

45 new facilities and/or major reconstruction*



\$881 Million

Current 10-year capital plan for SOGR work



174,000+

Square feet of centralized storage will be accommodated at Heart Lake

5

\$120 Million 22 New Paramedic

Facilities constructed*



\$1.6B

Total value of goods and services procured in 2022



870 Council decisions

facilitated in 2022

294 FOI requests processed in 2022



\$215 Million

Major redevelopment to existing LTC facilities



\$70 Million

Major redevelopments for Public Works over last 8 years



441 Business Agreements completed by Legal Services in 2022